[WAABSHKI-MIIGWAN PHASE 1 WORKBOOK]

Thank you for joining us in the Waabshki-Miigwan Drug Court Program! Phase One is the Learning Level. It will focus on detoxification and beginning treatment. You will be introduced to the basic underlying principles of your program and meet those in the community that will assist you in your treatment. Totally commit yourself to your Waabshki-Miigwan curriculum and you will be successful. This drug court program is not easy but it is simple and achievable. Can you complete this life challenge? We think you can. Welcome.

I told him that I hoped one day the Creator would make it known to him that it would be time to pass the feather on to another who needs it more than he does. -Rita Gasco-Shepard Tribal Elder

TABLE OF CONTENTS

WEEK 1 – WHAT TO EXPECT FROM US. WHAT WE EXPECT FROM YOU3
WEEK 2 - WHERE AM I? WHERE WILL I GO?7
WEEK 3 - MEET THE EXPERTS AND SPONSORSHIP16
WEEK 4 - THOSE AROUND US22
WEEK 5 - TIME MANAGEMENT29
WEEK 6 - HOW WILL WE START THE FIRE?35
WEEK 7 - STEP ONE, PART ONE44
WEEK 8 - STEP ONE, PART TWO52
WEEK 9 - STEP ONE, PART THREE55
WEEK 10 - STEP ONE PRESENTATION69
CONCLUSION OF PHASE ONE

Week 1 – What to expect from us. What we expect from you.

Week-by-Week Workbook Assignments

- ☐ Review **WMDCP Client Manual** and answer the questions in "**Review Client Manual**"
- ☐ Complete Weekly Counseling Journal
- ☐ Complete Weekly Sit Spot Journal

Review Client Manual

What did you take from The White Feather Story?

- 2. Please share your thoughts on the A+B+C=Success formula.
- Does the WMDCP seem like it can be accomplished? Explain.
- Summarize the Phase 3 advancement requirements.
- When can a WMDCP client possess Alcohol?
- 6. If you are going to miss a scheduled appointment, what should you do?
- Explain the 30/30/30 program.
- 8. Do you think that the incentives and consequences laid out in the WMDCP are fair? Explain.
- 9. What is stated in the "Chemical Free Home" policy?

What consequence is enforced as a result of a positive urine screen?
 Is a sponsor mandatory for the program?
 What is a WMDCP client's curfew?
 Read the attendance policy and describe the consequences enforced for violations.
 In what phase will you take step 5 from the twelve step program?
 What is step 5? How do you feel about taking step 5?
 After reviewing the Client Manual, do you have any concerns?

Weekly Counseling Journal	Date:
What did you learn about yourself this week?	
How will this impact your life?	
1 1	
Weekly Sit Spot Journal	Date:
Please choose two of your daily reflections and put them into pract	ice this week.
1.	
2.	
2.	
How will you apply these teachings to your life?	
1.	
2.	
	
Important Thoughts:	

Week 2 - Where am I? Where will I go?

Week-by-Week Workbook Assignments

Ш	Watch Wellbriety DVD#1.
	Read the Preface, Mission Statement, Vision Statement,
	Introduction, and "The Indian Twelve Steps" in RRWB and fill out
	the "The Medicine Wheel and Twelve Steps" notes section while
	viewing the DVD.
	Answer questions on DVD#1 in "Red Road to Wellbriety" section.
	Complete "Obtaining a Balanced Lifestyle" questions.
	Complete Weekly Counseling Journal.
	Complete Weekly Sit Spot Journal.



PREFACE

The Medicine Wheel and the Twelve Steps program were given to us by the Creator and Elders to make an attempt to over-come our worst enemy ever: "Addiction." It is said that those of us who are affected by this disease are the very ones who must carry and nurture this healing process if we are to survive as spiritual people. The Elders and the prophecies give us little time to stop this escalating cycle before its too late.

We pray you will join us.

MISSION STATEMENT

The Medicine Wheel and the Twelve Steps mission is to educate and nurture as many people of the four directions in a healing process as possible by the year 2010. By treating the Medicine Wheel program as a give-away, we pray it will travel many places and in many directions, that many brothers and sisters, young and old, of any color, will awaken to see the "new spring time" we are in.

We must create a healing forest.

VISION STATEMENT

We envision our brothers and sisters awakening to sobriety, listening to the Elders, and being role models to the next generation.

Coming back to dance, drum and take care of the Elders





The Medicine Wheel and Twelve Steps



INTRODUCTION

Notes:		



PROPHECIES

Notes:	

RRWB: Preface, Introduction, pps. a-l; Chapter 1, pps. 1-8; Chapter 12, pps. 143-157





Red Road to Wellbriety

Watch DVD#1 and answer the following questions.

Did you enjoy DVD#1? Why? Why not?

2. What did you take from the "Medicine Wheel Teachings"?

3. What have you learned about the medicine wheel that was not mentioned in the film?

Obtaining a Balanced Lifestyle

- Rate your physical wellness (1 to 10)
- Do you have any health concerns?
- 3. Do you consider yourself physically fit? Why? Why not?
- Do you use controlled substances or alcohol? How often?
- 5. How would you like to feel physically?

6. What is holding you back from being healthy physically?

8.	Rate your emotional wellness (1 to 10)
9.	Have you had feelings of depression, anger, sadness, worry, or loneliness?
10.	What do you do to overcome these negative feelings (i.e. substance use, alcohol, eating, working, praying, and helping others)?
11.	How do you view your relationship with your spouse, family, friends, and community?
12.	How would you like to feel emotionally?
13.	What is holding you back from being healthy emotionally?

- 14. Rate your spiritual wellness (1 to 10)
- 15. Do you consider yourself a spiritual person? Explain.

16. Do you believe in something greater than yourself?

17. Spiritually, where do you want to be?

18. Spiritually, what do you want to learn?

19. What, if anything, is slowing your spiritual growth?

20. Rate your mental wellness (1 to 10).

21. Have you met your educational goals?

22. Are you able to focus and make good decisions?

23. Have you ever been arrested as a result of a bad decision?

24. What are some of your mental wellness goals?

25. What, if anything, is stopping you from obtaining your goals?

Weekly Counseling Journal	Date:			
What did you learn about yourself this week?				
How will this impact your life?				
Trow will trib impact your inc.				
Weekly Sit Spot Journal	Date:			
Please choose two of your daily reflections and put them into pract	ice this week.			
1.				
2.				
How will you apply these teachings to your life?				
1.				
2.				
				
Important Thoughts:				

Week 3 – Meet the experts and sponsorship

Week-by-Week Workbook Assignments

Ш	Complete the "Meet the Experts" exercise.
	Read pages about sponsorship.

- ☐ Complete the "**Temporary Sponsorship**" exercise.
- ☐ Complete Weekly **Counseling Journal**.
- ☐ Complete Weekly **Sit Spot Journal**.

Meet the experts

There is hope! Let's meet some people that have struggled with addiction and overcome it in order to become successful community members. Meet with three recovering people in your community that you see as role models and answer the following questions.

Recovering Mentor _

1. What was life like for this person before recovery?

- 2. What happened that sparked this person's recovery?
- 3. How did he/she recover from a life of addiction?

4. What is his/her life like now?

5. How did you relate to this person?

Rec	Recovering Mentor				
1.	What was life like for this person before recovery?				
2.	What happened that sparked this person's recovery?				
3.	How did he/she recover from a life of addiction?				
4.	What is his/her life like now?				
5.	How did you relate to this person?				

Recovering Mentor				
1.	What was life like for this person before recovery?			
2.	What happened that sparked this person's recovery?			
3.	How did he/she recover from a life of addiction?			
4.	What is his/her life like now?			
5.	How did you relate to this person?			

Sponsorship - We can't do it alone

Choose 3 possible temporary sponsors to call and interview. Who are the 3 candidates? 1. 2. 3. How did you contact these people? How did your conversations go? 1. 2. 3. Which sponsor have you decided to utilize as a temporary sponsor? What makes this person a good fit for you?

Weekly Counseling Journal Date: What did you learn about yourself this week? How will this impact your life? Weekly Sit Spot Journal Date: Please choose two of your daily reflections and put them into practice this week. 1. 2. How will you apply these teachings to your life? 1. 2.

Important Thoughts:

Week 4 – Those Around Us

Week-to-Week Workbook Assignments

Watch Wellbriety DVD#2 and take notes using the "Cycle of Life",
and "Stages of Development" worksheets.
Participate in Family and Friend Support Meeting
Complete Family and Friend Support Meeting Questions on pg. 27
Complete Weekly Counseling Journal
Complete Weekly Sit Spot Journal



Teachings of the Medicine Wheel: Stages of Development



8 Feelings and 8 Thought Patterns

Notes:			



Age	Healthy Development	Unhealthy Development
1st year	"Trust" Need TLC and body contact People are good and trustworthy The world is a good place	"Mistrust" Family breakup or parental rejection The world in which I live is not safe Withdrawal in later life Unable to trust and develop close relationships Possible feelings of abandonment
1-2 Years	"Autonomy" I love this world and want all it offers Exploration/independence Become own being by initial separation from parents Learning to make healthy choices and decisions	"Shame/Doubt" Overcontrolled by parents "Shame on you!" or "Bad boy/girl !" Fearful or ashamed of self in later life
3-7 Years	"Initiative" Active Imagination Role playing and pretend Test boundaries between imagination and reality Learning to solve and resolve problems	"Guilt" Told"Don't be silly!" and "Grow up!" Made to feel foolish for using imagination Develop unreasonable fears and guilt in later life May live in fantasy and daydreams in later life
8-11 Years	"Accomplishment" Feel good for something and good at something Need to receive praise and recognition for accomplishments	"Low Self-esteem" Overly critical parent Feeling of not being good enough and lack self-confidence Feelings of unworthiness Low self-esteem later in life





Age	Healthy Development	Unhealthy Development
12-18 Years	"Identity" Need to belong, to be somebody Need to be recognized as your own person Develop answers to questions like: Who am I? Why am I? Where am I going? Relating to parent from an adult to adult perspective	"Inferiority" Lack of self-worth Low self-sesteem Attract attention inappropriately Later life problems may be depression, suicide attempts, addictions
19-30 Years	"Intimacy" Needed for developing healthy relationships Share ideas with friends Openly share innermost thoughts and feelings Not worried about what others think of you	"Isolation" Coldness, inability to share thoughts and feelings Unable to form and maintain close relationships Unreasonable fears of openness and disclosure Fear of being vulnerable; constantly have your guard up
30-50 Years	"Generativity" Unselfish giving/sharing Give to and guide others Not looking for what's in it for me Service to others Wanting to give away what you have been given	"Stagnation" Self-centered/seeking Take from others What's in it for me Overly materialistic
50+ Years	"Integrity" Mentally healthy adult See order and worthwhileness in the world Have sense of own values, rules and code of life	"Despair" Fear and hopelessness Judgmental, prejudiced Can't trust others Feel world is a bad place May lack good values and conscience





Family and Friends Support Meeting

Finding or asking for support is never an easy task. Throughout your recovery you will face obstacles and setbacks. It is important during these times that you have identified a support system that you can call on to help you through these difficult times. For this week's assignment, you are to identify your support system and ask them to join you during the next scheduled hearing.

Family and Support Meeting Reflection

How did you benefit from your family and support meeting?

2. What did you learn about yourself in the meeting?

How do you think you have positively contributed to your family and community?

How do you think you have negatively contributed to your family and community?

5. Will you make any changes as a result of the meeting? If so, describe these changes.

Weekly Counseling Journal	Date:
What did you learn about yourself this week?	
How will this impact your life?	
Weekly Sit Spot Journal	Date:
Weekly Sit Spot Journal	Date.
Please choose two of your daily reflections and put them into pract	ice this week.
1.	
2.	
How will you apply these teachings to your life?	
1.	
2.	
Important Thoughts:	

Week 5 – Time Management

Week-to-Week Workbook Assignments

- \Box Complete the reading on page 32.
- ☐ Complete the **Time Management Calendar**.
- ☐ Complete **Weekly Counseling Journal**.
- ☐ Complete **Weekly Sit Spot Journal**.

Time Management

Adjusting to the demands of a new routine can be difficult. Between the demands of your personal life and the requirements of the Waabshki-Miigwan Program, it can often be overwhelming. That is why time management is so critical to the success of your sobriety. In this exercise, you will need to complete the following calendar. To do this, include all of the WMDCP requirements (i.e. individual counseling, MATRIX, hearings, work, AA meetings, etc.). The WMDCP team realizes that this schedule may fluctuate, that is why it is important to lay out what your week will typically look like to see where you may have room to alter your schedule should something out of the ordinary arise. Please make sure to include event titles and times.

Sunday	Monday	Tuesday	Wednesday	Thursday	Friday	Saturday

Weekly Counseling Journal	Date:
What did you learn about yourself this week?	
How will this impact your life?	
Weekly Sit Spot Journal	Date:
Please choose two of your daily reflections and put them into pract	ica this week
	ice tills week.
1.	ice this week.
	ice tills week.
1.	ice tills week.
1.	ice tills week.
1. 2.	ice tills week.
1.2.How will you apply these teachings to your life?	ice tills week.
1.2.How will you apply these teachings to your life?	ice tills week.

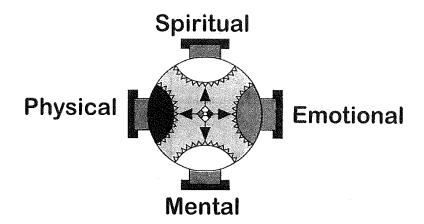
Week 6 – How Will We Start the Fire?- SUNRISE

Week-to-Week Workbook Assignments

Watch Wellbriety DVD#3, and take notes with the "The Four		
Directions of Growth", "The Two Thought Systems", and		
"Reclaiming our Power", "Overview of the 12 Steps" and "Tl		
Thought Process" exercises.		
Use the birch bark, steel, and flint to start your Sunrise Fire and		
complete your 4 hour Sit Spot exercise.		
Complete "Sunrise Fire Reflections" exercise.		
Complete Weekly Counseling Journal.		
Complete Weekly Sit Spot Journal.		



Teachings of the Medicine Wheel: Four Directions of Growth



Notes:	






Teachings of the Medicine Wheel: **Two Thought System**



Positive Warrior



Characteristics of the higher power thought system

- * Unity
- * Harmony
- * Balance
- * Justice
- * Forgiveness
- * Respect
- * Honor
- * Integrity



Negative Warrior




Characteristics of the ego thought system

- Attacking
- Separation
- Judgmental
- Uses guilt
- Use shame
- Sarcastic
- Belittling
- Looking good
- Feeling good
- Power
- Control
- **Excitement**







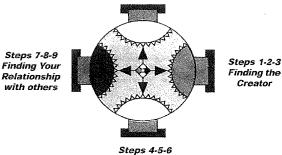







Teachings of the Medicine Wheel: The Twelve Steps in a Circle

Steps 10-11-12 Finding the Wisdom of the Elders



Steps 4-5-6 Finding Yourself



RRWB: Chapter 4-8, pps. 35-96



(c) 2010 Coyhis Publishing, Inc. 1-866-518-5275 www.coyhispublishing.com





Overview of the 12 Steps

-	
12	
11	
10	
9	
8	
7	
6	
5	
4	Finding the things that are blocking the Vision: Resentments, Fears, Sex
3	Becoming an Orange Frog
2	New Picture: Vision
1	Powerlessness: Affects 9 areas of Unmanageability



(c) 2010 Coyhis Publishing, Inc. 1-866-518-5275 www.coyhispublishing.com



Instructions on Sunrise Fire

- Make an appointment with an elder to sit with you during your meditation. Offer them tobacco when you request their help.
- Choose a private spot to have your meditation.
- Start the fire with the tools that you earned (flint, steel, birch bark).
- Use the time to reflect on your experience in the WMDCP.
- When questions arise, offer tobacco to the elder for advice.

Sunrise Fire Reflections

6. Who will help you start your fire? How will they help you?

7. How will you start the fire of recovery and a healthy lifestyle?

8. What makes your fire burn?

9. What will happen if you stop throwing fuel on the fire?

10. How do you think the fire metaphor pertains to your life?

Weekly Counseling Journal

Date:

What did you learn about yourself this week?

2. How will this impact your life?

Weekly Sit Spot Journal

Date:

Please choose two of your daily reflections and put them into practice this week.

1.

2.

How will you apply these teachings to your life?

1.

2.

Important Thoughts:

Week 7 – Step One, Part One

☐ Complete **Weekly Sit Spot Journal**

We admitted we were powerless over_____- and our lives had become unmanageable. Week-to-Week Workbook Assignments ☐ Read both Step 1 in the AA 12&12 and Preface-Chapter 3, pg. 52 in the AA Big Book. ☐ Complete "**Reading Essays**" exercise. ☐ Complete "Identifying Relapse Triggers and Cues" exercise. ☐ Complete **Weekly Counseling Journal**

Reading Essays

How did you relate to the following readings?

- 1. Step 1, AA 12&12
- 2. Preface-Chapter 3 and pg. 52, AA Big Book

Answer the following questions.

- 3. List all of the ways that you have attempted, and failed, to control your addictions.
- 4. List all of the ways in which your life has become unmanageable, due to your addictions.
- 5. Describe how your life would be, if you did not have your addictions.

What new insight did you gain from the following readings?

- 6. Step 1, AA 12&1
- 7. Preface-Chapter 3 and pg. 52, AA Big Book

Identifying Relapse Triggers and Cues: Situations and Feelings

Relapse is common, but it is preventable. Preventing relapse requires awareness of triggers and cues and a willingness to do something about it. You have the information that will help you become more aware of situations and feelings that can set you up for relapse. The purpose of this exercise is for you to ask yourself questions so you can become aware of possible relapse triggers and make a plan to cope with them so as to prevent relapse. This exercise can also be useful for family/friends to fill out as they may have different perceptions and be able to see signs that are not noticeable to the addict. If all parties are willing, it can be a helpful exercise for all to answer the questions and discuss the answers with each other.

Assessing Risky Situations

Relapse is often triggered by relapse cues, sights, sounds, and situations that have often been connected with the addiction in the past. What major triggers do you have?

2. Many recovering people find that unless they are on guard, their thoughts automatically turn back to old behavior patterns when they are around the people with whom they drank, used or triggered their addiction. Who are the people, or the kind of people, with whom you usually drank or used with in the past?

- Because some addictions, e.g. drinking and drug use, are often a social activity, you may know people who will expect you to continue to use chemicals with them. They may not understand or care about your need and desire to stay clean and sober, and may use persuasion, teasing, or argument to try to get you to relapse. In your life, who are the people most likely to exert social pressure on you to drink or use? (This list may include all or some of the people you listed in Question 1.)
- 4. Many recovering people find that family members, friends, or coworkers had been enabling their addiction - in other words, these people had helped them avoid the consequences or made it easier in other ways for them to continue. Please list here any people who have enabled you.
- 5. Many people also used their addiction to cope with stress, and sometimes relationship issues can be extremely stressful. When you think about your future, how do you think relationship difficulties might put you at risk for returning to the addiction?

6. For many people, their addiction had become part of their daily routine, something they did automatically at certain times such as just after work, after eating, or pay day. Reviewing your former daily routines, at what times of the day are you most likely to engage in your addiction?

7. Many people feel the desire to test their ability to maintain recovery in challenging situations, such as being with drinking friends, going to old hangouts, and so on. This often leads to relapse and is an unnecessary risk. In what ways have you tested your ability to stay away from your addiction?

8. As another way to guard against stress-induced relapse, please think about both current situations and future life events you need to be prepared to handle without resorting to your addiction. What are they?

Solutions to Risky Situations

9. For each of the people you listed on Questions 2-4, (drinking/using companions, people pressuring you to use, and enablers) please describe how you will avoid relapse triggered by this person's actions.

10. Looking at situations you listed on Question 1, what are the social situations that you think will place you at greatest risk for relapse?

11.	What's your plan -reviewing your answers from questions 5-8, what changes are you
	willing and able to make - to handle the pressures and temptations to resort back to
	old behaviors that are associated with the situations you listed?

Assessing Internal Warning Signs

- 12. When you experience urges or cravings, what emotions do you usually feel?
- 13. When you experience urges or cravings, how does your body feel?
- 14. As mentioned earlier, your addiction is often a tool for coping with stress in other words, a way to change feelings we dislike to ones we are more comfortable with. What unpleasant feelings will place you at greatest risk?

Actions Taken When You Develop Internal Warning Signs

15. Below are some common feelings that people have used addiction to cope with. It's important not only to be determined not to resort to old behavior in order to cope, but also to know what you will do - not having an alternative to replacement increases your risk of relapse. Next to each feeling, describe what you will do instead to cope with that feeling.

a. Anger

b. Anxiety c. Boredom d. Sadness e. Fatigue f. Fear g. Frustration h. Loneliness i. Indifference j. Self-pity k. Shame l. Depression m. Other feelings

Weekly Counseling Journal Date: What did you learn about yourself this week? How will this impact your life? Weekly Sit Spot Journal Date: Please choose two of your daily reflections and put them into practice this week. 1. 2. How will you apply these teachings to your life? 1. 2.

Important Thoughts:

Week 8 – Step One, Part Two

☐ Complete Weekly Sit Spot Journal

We admitted we were powerless over_____- and our lives had become unmanageable. Week-to-Week Workbook Assignments ☐ Read Preface, Intro, and Chapters 1&2 in the RRWB ☐ Complete "**Reading Essays**" exercise. ☐ Complete **Weekly Counseling Journal**

Reading Essays

How did you relate to the following readings	How did	you re	late to	the	foll	owing	reading	3S
--	---------	--------	---------	-----	------	-------	---------	----

Preface, Intro, and Chapters 1&2, RRWB

Answer the following questions.

- 2. What is the longest time I have been able to remain abstinent from drugs and alcohol?
- 3. What are some of the reasons I use for starting to use substances again?
- 4. What are the things I think I can control? How do I lie to myself, and about what?
- 5. What is so scary about telling the truth?

What new insight did you gain from the following readings?

6. Preface, Intro, and Chapters 1&2, RRWB

Weekly Counseling Journal Date: What did you learn about yourself this week? How will this impact your life? Weekly Sit Spot Journal Date: Please choose two of your daily reflections and put them into practice this week. 1. 2. How will you apply these teachings to your life? 1. 2.

Important Thoughts:

Week 9 – Step One, Part Three

We admitted we were powerless over	and our lives
had become unmanageable	
Week-to-Week Workbook Assignments	

☐ <u>Carefully</u> watch "Mind Mapping" on **Wellbriety DVD#4**. ☐ Complete the **Step 1 Mind Mapping** exercise. ☐ Complete Weekly Counseling Journal ☐ Complete Weekly Sit Spot Journal



We admitted we were powerless over alcohol that we had lost control of our lives.







(c) 2010 Coyhis Publishing, Inc. 1-866-518-5275 www.coyhispublishing.com





Facing the East "FINDING THE CREATOR"

We admitted we were powerless over alcohol—that we had lost control of our lives.

Principle: Honesty

Reading:

Big Book: Preface through Chapter 3, pps. 11-43; and and Chapter 4, p. 52

RRWB: Preface & Introduction, pps. a-I; Chapter 1-2, pps. 1-24


We have admitted that our lives have become unmanageable. On page 52 in the Big Book, there is a list of nine areas in which you may be experiencing problems. Complete a mind map in each of the nine areas. Remember you are looking for situations where your life is unmanageable. (Example of mind map on page 31)

Trouble with personal relationships?
Can not control our emotional nature?
Prey to misery?
Prey to depression?
Can't make a living?
Feeling of uselessness?
Full of fear?
Are we unhappy?
Can not be of real help to other people?

NOTES:






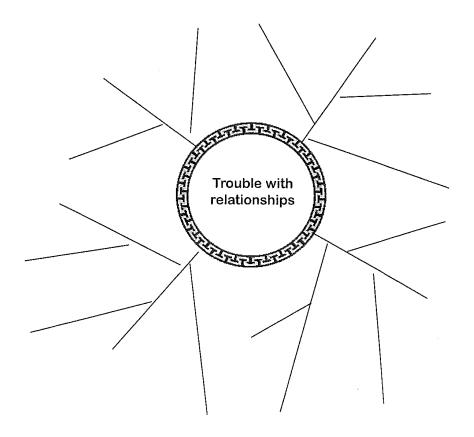





(c) 2010 Coyhis Publishing, Inc. 1-866-518-5275 www.coyhispublishing.com

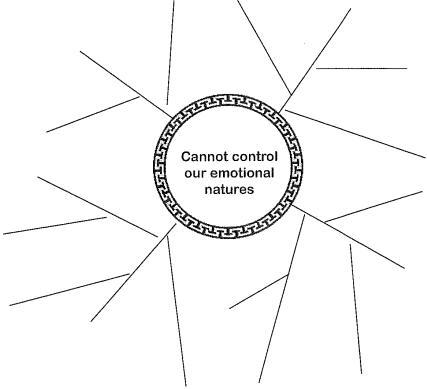

















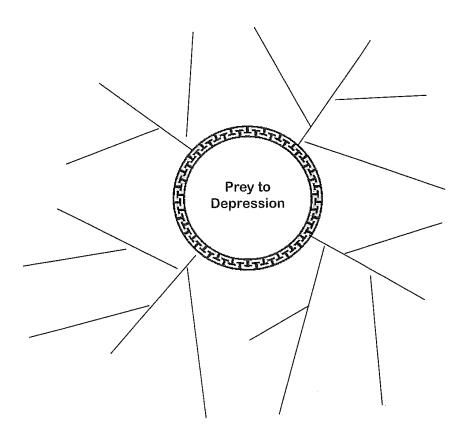






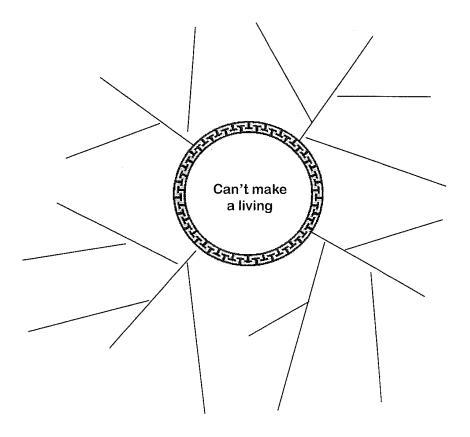













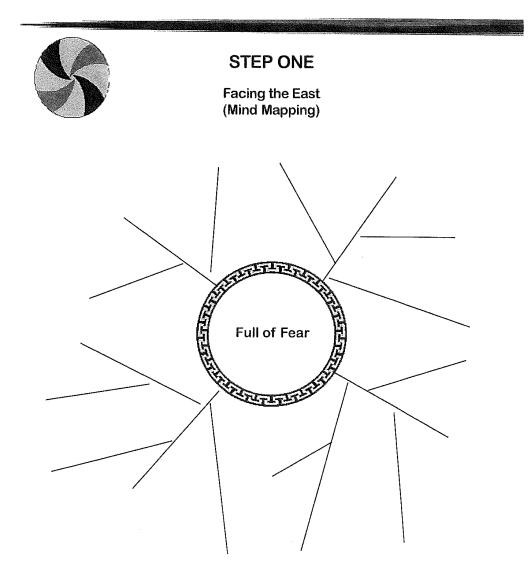






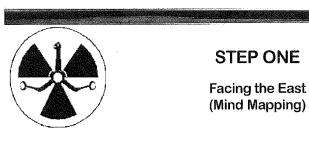


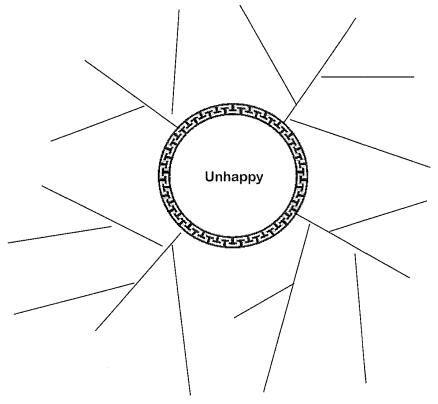






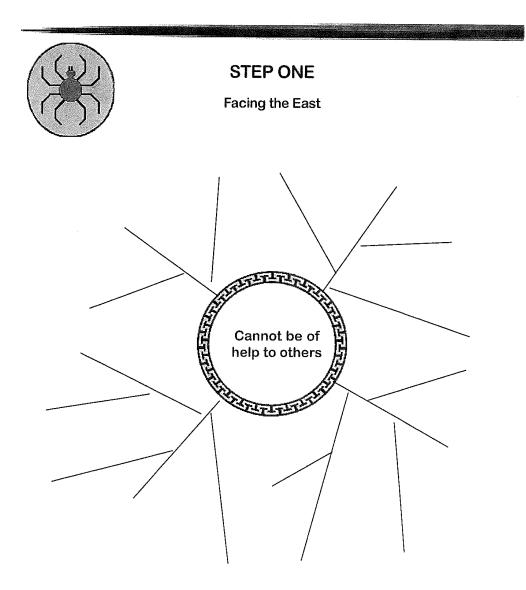
65













Weekly Counseling Journal Date: What did you learn about yourself this week? How will this impact your life? Weekly Sit Spot Journal Date: Please choose two of your daily reflections and put them into practice this week. 1. 2. How will you apply these teachings to your life? 1. 2.

Important Thoughts:

69

Week 10 – Step One Presentation

Week-to-Week Workbook Assignments

- ☐ Using the instructions on "**Step One Presentation**", prepare and present Step 1 Mind Mapping exercise.
- ☐ Share how you felt during your Step 1 Presentation on the "**Step 1** Mind Map Presentation Reflections" exercise.
- ☐ Complete **Weekly Counseling Journal**.
- ☐ Complete **Weekly Sit Spot Journal**.

Step One Presentation

Instructions

- Reflect on your step one mind mapping exercise and choose one key area that has caused the most pain in your life to use for your presentation.
- Draw your chosen 1st step Mind Map on poster board for your presentation.
- Explain to the WMDCP team how you would like this area of your life to change.

Step 1 Mind Map Presentation Reflections

Were you anxious about giving your presentation? Explain how you felt throughout the presentation.
Did you gain confidence by presenting your information?
What was the most challenging aspect of the Step 1 Mind Map Presentation?
and the second comments are second comments are second comments and the second comments are second comments and the second comments are second comments are second comments are second comments and the second comments are second com

Conclusion of Phase One

Congratulations on your completion of Phase One! Don't slow down because you're heading in the right direction. Life will keep getting better as long as you keep working hard on your sobriety. It won't always be a breeze but it will definitely get better. Remember it's one day at a time, so keep it simple.

Please take time to meet with the WMDCP Coordinator and go over the following objectives. Discuss your progress in each of the areas.

In Phase Two clients will:

Begin or strengthen their relationship with a higher power;
Begin to see how their life could be enhanced rather than hindered in sobriety;
Understand that their current situation is a result of their choices;
Become willing to accept help and advice;
Continue meeting others in recovery and seek out the fellowship of LTBB elders;
Gain a deeper understanding of the culture of our ancestors;
Begin to apply the principles of Alcoholics Anonymous (AA), Wellbriety, and the WMDCP;
Complete an in-depth study on Step Two and Three of the AA/Wellbriety programs;
Strengthen their new healthy routine with daily prayer and meditation and weekly physical
activity;
Become comfortable at the self-help meetings they attend;
Choose a permanent sponsor; and
Remain abstinent from drugs and alcohol.